

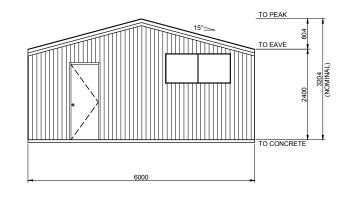
ENDWALL EXTERIOR ELEVATION

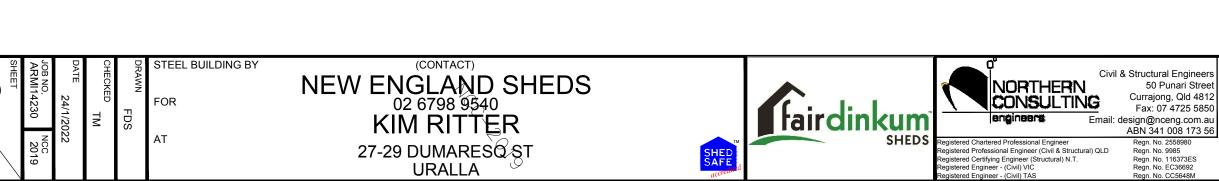
 $\begin{pmatrix} 4 \\ 6 \end{pmatrix}$ 


တ

ð

SCALE: 1 = 100







CORRUGATED ROOF CLADDING. CORRUGATED WALL CLADDING.

## 3 ENDWALL EXTERIOR ELEVATION 6 SCALE: 1 = 100

BUILDING	LOLOURS
WALL	SHALE GREY
ROOF	WINDSPRAY
ROLLER DOOR	WINDSPRAY
P.A. DOOR	SHALE GREY
WINDOW	SHALE GREY
DOWNPIPE	WINDSPRAY
GUTTER	WINDSPRAY
CORNER FLASHING	SHALE GREY
BARGE FLASHING	WINDSPRAY
OPENING FLASHING	SHALE GREY

Mr Timothy Roy Messer BE MIEAust RPEQ

	/	U -
Signature		. less

24/1/2022 Date Regn. No. 2558980 Regn. No. 9985 Regn. No. 116373ES Regn. No. EC36692 Regn. No. CC5648M Registered on the NPER in the areas of practice of Civil & Structural National Professional Engineers Register