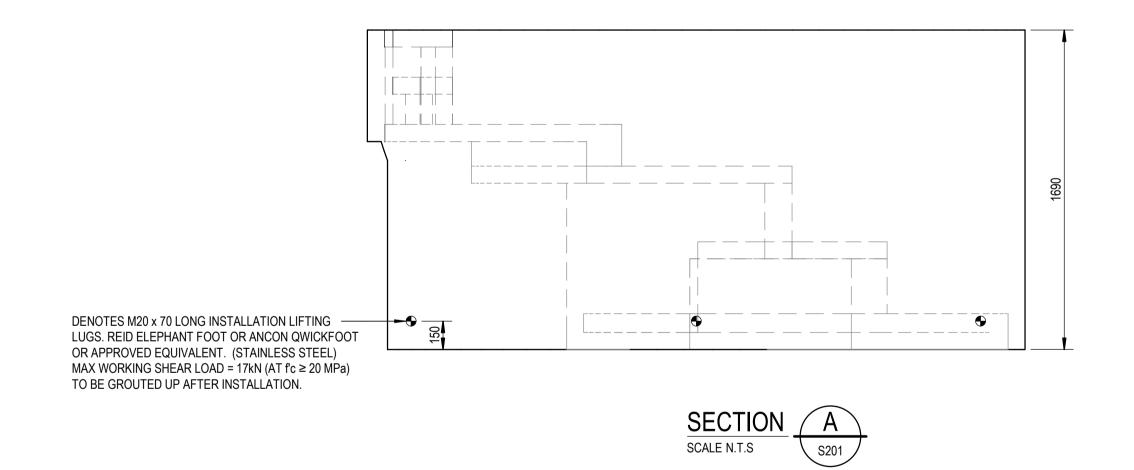
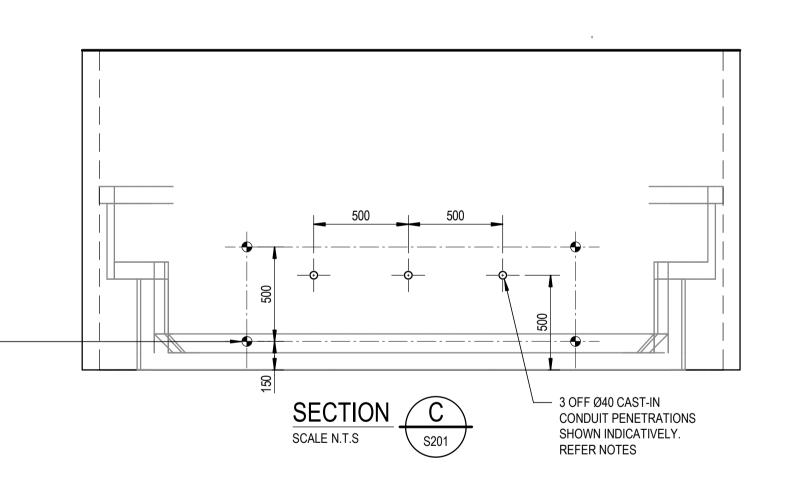


CIRCULAR PRECAST CONCRETE SWIMMING POOL GENERAL ARRANGEMENT PLAN

SCALE N.T.S



DENOTES M20 x 70 LONG INSTALLATION LIFTING -LUGS. REID ELEPHANT FOOT OR ANCON QWICKFOOT OR APPROVED EQUIVALENT. (STAINLESS STEEL) MAX WORKING SHEAR LOAD = 17kN (AT fc ≥ 20 MPa) TO BE GROUTED UP AFTER INSTALLATION.

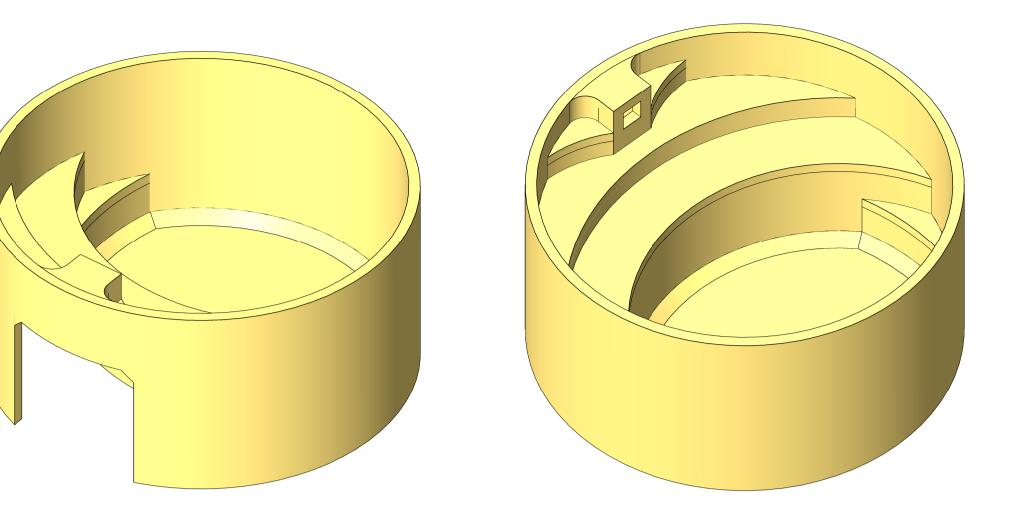


NOTE:

1. STRUCTURAL DRAWING TO BE READ IN CONJUNCTION WITH S200 GENERAL NOTES DRAWING, S202 REINFORCEMENT PLANS DRAWING AND S203 TYPICAL INSTALLATION DETAILS DRAWING.

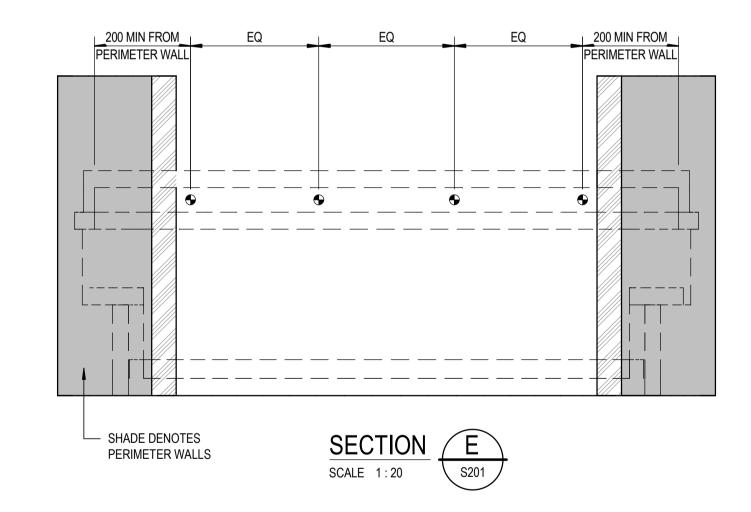
2. WEIGHT OF SHELL = 6.8t APPROX. (EXCLUDING REINFORCEMENT AND FINISHES)

3. CAST-IN CONDUITS SETOUT TO BE CONFIRMED PRIOR TO POUR. CONDUITS REQUIRED ONE SIDE ONLY.



3D PERSPECTIVE VIEW

CAST-IN LIFTING LUG INSERTS NOT SHOWN. REFER PLAN AND SECTIONS FOR LOCATIONS



| BLIGH TANNER |
|---|
| LEVEL 9, 269 WICKHAM STREET, PO BOX 612 |
| FORTITUDE VALLEY QLD 4006 AUSTRALIA |
| T 07 3251 8555 F 07 3251 8599 |
| |

| F | 1 | 17.07.2019 16.12.2019 | PRELIMINARY ISSUE CONSTRUCTION ISSUE | DESIGN MW | DRAWN RT MC | CHECKED | APPROVED RPEQ No. | PROJECT | PRECAST WATER HOLDING TANK | 3.5m DIAMETER SHELL GENERAL ARRANGEMENT PLAN AND SECTIONS | SCALES A | S INDICATED AT A1 |
|---|---|--------------------------|--------------------------------------|-----------|-------------|---------|-------------------|----------|------------------------------|---|---------------------|-------------------|
| | | | | | | | | LOCATION | | ARCHITECT | JOB NO | 2017.0077 |
| | | | | | | | | CLIENT | PLUNGE POOL COMPANY PTY LTD. | ASSOCIATE CONSULTANT | DRAWING NUMBER S201 | REVISION C1 |